RGB LED Strip Controller Kit

Model No.: V3 + RT4

3 channels constant voltage/Touch color wheel/Step-less dimming/Wireless remote 30m distance



Features

C€ RoHS @mc LVD RED

- Mini style controller with 3 channel constant voltage output.
- Ultra sensitive color adjustment touch wheel.
- · Smooth dimming and switch without any flickering.
- Built in 10 dynamic mode, include jump or gradual change style.
- Independent dimming function of each R, G, B channel to achieve millions of colors.
- 4 scene memory.
- Auto-transmitting function: Controller automaticly transmit signal to another controller with 30m control distance.
- Synchronize on multiple number of controllers.
- Light on/off fade time 3s selectable.

Technical Parameters

LED Receiver's Input and Output		
Input voltage	12-24VDC	
Input current	12.5A	
Output voltage	3 x (12-24)VDC	
Output current	3CH,4A/CH	
Output power	144-288W(12-24V)	
Output type	Constant voltage	

Dimming data		
Dimming level	4096 levels	
Dimming range	O-100%	
Dimming curve	Logarithmic	
PVVM Frequency	1000Hz	


Warranty and Protection		
Warranty	5 years	
Protection	Reverse Polarity	

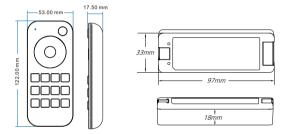
LED Remote's Input and Output	
Output signal	RF(2.4GHz)
Working voltage	3VDC(AAAx2)
Working current	<5mA
Standby current	< 10µA
Standby time	2 year
Remote distance	30m

Safety and EMC	
EMC standard (EMC)	ETSI EN 301 489-1 V2.2.3 ETSI EN 301 489-17 V3.2.4
Safety standard(LVD)	EN 62368-1:2020+A11:2020
Radio Equipment(RED)	ETSI EN 300 328 V2.2.2
Certification	CE,EMC,IVD,RED

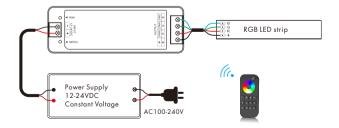
Environment	
Operation temperature	Ta: -30°C ~ +55°C
Case temperature (Max.)	Tc:+85°C
IP rating	IP20

Mechanical Structures and Installations





Wiring Diagram

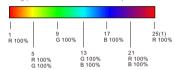


User Manual Ver 1.0.5

Remote function



- :Turn on/off light.
- Touch to change static RGB color.
- Short press aet 24 kinds static RGB color. long press for continuous static color adjustment.



- Short press run next dynamic mode, long press 2s run mode-cycle.
- : For dynamic RGB mode, adjust speed, short press 10 levels, long press 2s get the default speed. For static RGB color, adjust saturation, namely change current static RGB color to mixed white slowly, short press 11 levels, long press 1-6s for continuous 256 levels adjustment.
- Adjust brightness, short press 10 levels, long press 1-6s for continuous 256 levels adjustment.
- : Short press get red, green or blue color directly. R G B long press 1-6s to adjust R/G/B brightness continuously to achieve millions of colors.
 - Short press turn on/off white(RGB mix), long press 1-5s to adjust saturation continuously, namely change current static RGB color to mixed white slowly.
- S₁ S₂ S₃ S₄ : Short press recall the scene, long press 2s save current color into S1/2/3/4.
- * When turn on light, the indicator display blue, when turn off light, the indicator display red.
- * When touch the color wheel, the indicator will display the same color.
- * When press or touch operation is invalid (If the light is off), the indicator display red.
- * To extend battery life, no touch or press key operation after a few seconds, the touch wheel will enter sleep state, you need press any key to make touch wheel guit sleep state.

Light on/off fade time

the light on/off time also restore to 0.5s.

Long press match key 5s, then short press match key 3 times, the light on/off time will be set to 3s, the indicator light blink 3 times. Long press match key 10s, restore factory default parameter,

Match Remote Control (two match ways)

End user can choose the suitable match/delete ways. Two options are offered for selection:

Use the controller's Match key

Match:

Short press match key, immediately press on/off key (single zone remote) or zone key (multiple zone remote) of the remote.

Delete:

Press and hold match key for 5s to delete all match, The light blinks 5 times means all matched remotes were deleted.

Use Power Restart

Match:

Switch off the power, then switch on power, repeat again. Immediately short press on/off key 3 times on the remote. The light blinks 3 times means match is successful.

Switch off the power, then switch on power, repeat again. Immediately short press on/off key 5 times on the remote. The light blinks 5 times means all matched remotes were deleted

Application notes

All the receivers are matched with one RF remote











RF remote

Auto-transmitting: One receiver can transmit the signals from the remote to another receiver within 30m, as long as there is a receiver within 30m, the remote control distance can be extended.

Auto-synchronization: Multiple receivers within 30m distance can work synchronously when they are controlled by the same remote, under same dynamic mode and with same speed.

Receiver placement may offer up to 30m communication distance. However, we recommend for indoor applications that receiver placements should be no further apart than 15m.

Dynamic mode list

No.	Name	No.	Name
1	RGB jump	6	RGB fade in and out
2	RGB smooth	7	Red fade in and out
3	6 color jump	8	Green fade in and out
4	6 color smooth	9	Blue fade in and out
5	Yellow cyan purple smooth	10	White fade in and out

Page 2 User Manual Ver 1.0.5