RF Smart AC Switch

Model No.: SS-B

RF AC Switch/Relay output/ Zero-crossing detection/Push onoff/Wall junction box mounting

Features

- RF smart switch with relay output, without dimming function.
- To switch single color LED lamps, traditional incandescent and halogen lights.
- Compatibility with RF 2.4G dimming remote control.
- Connect with external push switch optional.
- High-inrush specification relay.
- Easy to be placed in standard wall junction box behind a push switch.



C€ RoHS emc LVD

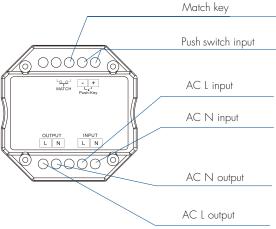
Technical Parameters

Input and Output	
Input voltage	AC100-240V
Output voltage	AC100-240V
Output current	Max. 3A
Output power	300-720W
Relay surge current	200A
Input signal	RF 2.4GHz + Push switch
RF Control distance	30m(Barrier-free space)

Environment	
Operation temperature	Ta: -30 °C ~ +55 °C
Case temperature (Max.)	Tc: +65°C
IP rating	IP20
Package	
Size	L60x W60 x H40mm
Gross weight	0.051kg

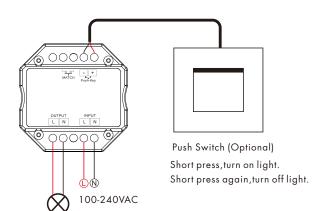
Safety and EMC	
EMC standard (EMC)	ETSI EN 301 489-1 V2.2.3
	ETSI EN 301 489-17 V3.2.4
Safety standard(LVD)	EN 62368-1:2020+A11:2020
Radio Equipment(RED)	ETSI EN 300 328 V2.2.2
Certification	CE,EMC,LVD,RED
Warranty	
Warranty	5 years

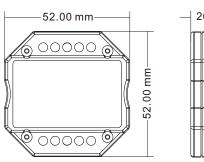
Mechanical Structures and Installations



Wiring diagram

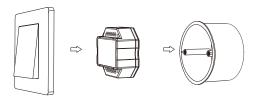
Non-dimmable LED light







Typical Wall Junction Box Mounting



Note:

- The upper Push-button input port can not connect any AC or DC power supply, otherwise, the product will be damaged.
- 2. The MAX. surge current of the AC OUT is 200A. When connecting multiple capacitive(LED power supplies) or inductive loads, the sum of the surge currents can not exceed its maximum value. Otherwise, long-term use may cause product damage.

User Manual Ver 2.0.0

Match Remote Control (two match ways)

End user can choose the suitable match/delete ways. Two options are offered for selection:

Use the controller's Match key

Match:

Short press match key, immediately press on/off key (single zone remote) or zone key (multiple zone remote) of the remote.

Delete:

Press and hold match key for 5s to delete all match, The light blinks 5 times means all matched remotes were deleted.

Use Power Restart

Match:

Switch off the power, then switch on power, repeat again. Immediately short press on/off key (single zone remote) or zone key (multiple zone remote) 3 times on the remote.

Delete:

Switch off the power, then switch on power repeat again.

Immediately short press on/off key (single zone remote)
or zone key (multiple zone remote) 5 times on the remote.

Available RF remote



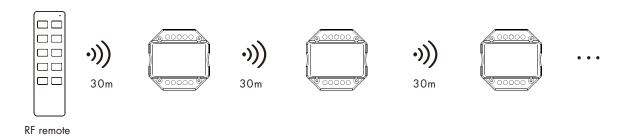




PF1-2 2 zone remote

Application notes

1. All the receivers in the same zone.



RU8

8 zone remote

Auto-transmitting: One receiver can transmit the signals from the remote to another receiver within 30m, as long as there is a receiver within 30m, the remote control distance can be extended.

Auto-synchronization: Multiple receivers within 30m distance can work synchronously when they are controlled by the same remote.

Receiver placement may offer up to 30m communication distance. Metals and other metal materials will reduce the range.

Strong signal sources such as WiFi routers and microwave ovens will affect the range.

We recommend for indoor applications that receiver placements should be no further apart than 15m.

2. Each receiver(one or more) in a different zone, like zone 1, 2, 3 or 4.



User Manual Ver 2.0.0